

DELHI PUBLIC SCHOOL, FIROZABAD

Under the Aegis of Delhi Public School Society, New Delhi

(Senior Secondary) Affiliated to CBSE New Delhi (Code: 2133064)

NEWSLETTER CLASS- II NOVEMBER 2023



<u>Education Is The Most Powerful</u> <u>Weapon Which You Can Use To</u> <u>Change The World !</u> <u>Nelson Mandela</u>

Dear Parents and Guardians,

We hope this letter finds you in good health and high spirits. As we embrace the beautiful autumn season, we have many exciting updates to share with you about the month of November, in our Pre-primary program. This month is filled with academic activities, festivals and a special educational trip that will undoubtedly enrich our child's overall learning experience.

In November, we will continue to foster our child's language and literacy skills through engaging story sessions, reading practice sessions, word games and interactive activities that encourage language development. Please encourage them to read at home and explore new books together. We will introduce our child to basic math concepts through fun games and puzzles. We will also explore numbers and counting in various contexts, making learning math enjoyable and practical.

The feeling of gratitude is a prime personality trait and to nurture this feeling we are organizing Thanksgiving with a special classroom feast where children are welcome to bring a small dish or Greeting card to share, and we will discuss the importance of gratitude and thankfulness.

They will also learn about the festival of lights, Diwali, through stories, art, dance, drama, and activities. They will have the opportunity to create beautiful Toran and Kandil lamps. In celebration of Children's Day, we have planned a day field trip filled with fun and games to make our child feel extra special. This trip is designed to enhance their learning experiences by allowing them to explore new environments.

We are committed to provide our children a nurturing and enriching educational experience. If you have any questions or concerns, please do not hesitate to contact our Coordinator or teachers.

Thank you for your continued support, we look forward to a memorable and educational month of November with our child.... **HAPPY LEARNING!**

Climb ev'ry mountain, Ford ev'ry stream, Follow ev'ry rainbow, 'Til you find your dream. 'Happy Children's Day'



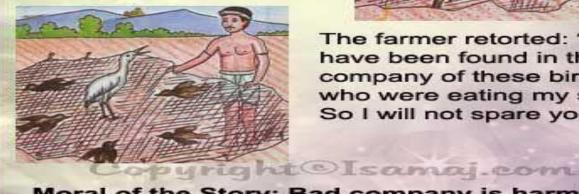
VALUE OF THE MONTH- - CARING, SHARING AND FRIENDLINESS

The Farmer and the Crane puright@Isamai.com

There once was a farmer who was very worried about his crop getting eaten by the birds. So he laid a trap for the birds.

Next day he managed to catch a flock of the birds. A crane also got trapped in the net. The crane pleaded with the farmer for his freedom.





The farmer retorted: "You have been found in the company of these birds who were eating my seeds. So I will not spare you."

Moral of the Story; Bad company is harmful.

THEME OF THE MONTH- VEHICLES AND TRAFFIC RULES



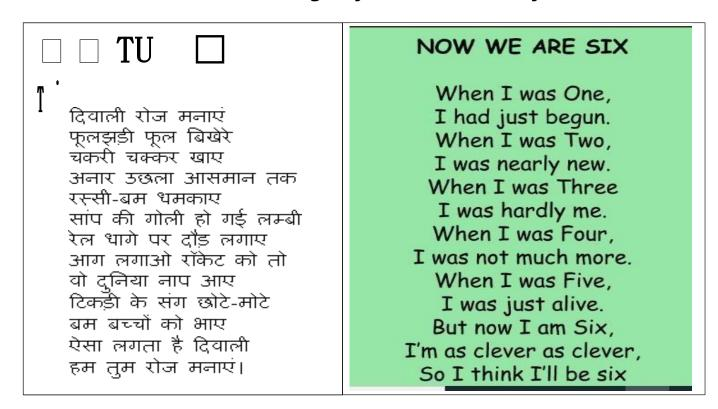






IMPORTANT DAYS OF THE MONTH

3rd November - <u>World Sandwich Day</u> 8th November- <u>Guru Nanak Dev's Birth Anniversary</u> 14th November- <u>Children's Day</u> 24th November – <u>Thanks Giving Day (Fourth Thursday in November)</u>



The festive season also gives us a chance to remember the less fortunate in society and the spirit of sharing and caring comes into focus ,which we should consciously ingrain in our little ones .We can help them by providing a little packet which they share and distribute among the underprivileged children of the neighborhood .The joy and happiness to be experienced after such an act

gives unbound pleasure to little children. When they grow up, they will become a sensible and responsible citizen. Wishing you all a wonderful week of happiness and joyous celebrations.



SYLLABUS OF THE MONTH

ENGLISH -

Literature

Ch-7 The Little Ball of Fur Poem -What's for Lunch

Grammar-

Compound Words Pronouns

MATHS -

Ch 8- More Multiplication

Ch 9- Shapes and Patterns

Ch10- Measurement

EVS –

Ch-11 Healthy Habits and Safety Rules

Ch-12 The Earth

HINDI-

हिंदी साहित्य - पाठ - 11 चिड़िया पाठ - 12 कितने कौए

हिंदी व्याकरण - अपठित बोध - अपठित गद्यांश

पाठ - 6 विशेषण

G.K-

Chapter-24 to Chapter-30

COMPUTER-

Ch-7 Microsoft Word

PROGRAMMING-

2.2 - Spot the difference, 2.3 - odd one out and 2.4 - Directions

BOOK LOVERS-

Gajpati Kulpati The Knight Monster Activity Book



MUSIC-

Vocal..

Chargun.


Aaroh-- SaSa, SasSa, RerRe,ReRe, GaGaGaGa, MaMaMaMa, Papa Papa, Dha Dha Dha, NiNi NiNi ,SaSaSaSa.

Abroh-- SaSaSaSa, NiNiNiNi, Dha Dha Dha Dha, Papa Papa, MaMaMaMa, GaGaGaGa, ReReReRe, SaSaSaSa.

Instrumental Congo #1#1, #2#2, #3#3, #4#4 Synthesizer 1 hand practice

DANCE-

Abhyas of namaskar Hast mudra Abhyas of Bhao Counting of Tatkaar bol on handDiwali Dance Theory:- Ch.- 8 Annual function preparation Old revision (song,hast mudra)



PHYSICAL EDUCATION-

Athletics: Acquire a range of motor skills to participate in a variety of physical activities. Running:

(i) Sprint from a standing start with sustained effort over a distance of 30 to 40 meters, with finishing techniques.

(ii) Run in a pair relay to pass a baton using the visual pass.

(iii) Run a distance of 40 meters over evenly spaced obstacles of approximately 12 inches hurdles. Jumping:

(i) Jump for distance and height while standing.

(ii) Jump for distance using a single-foot take-off with a short approach (taking 3 to 4 steps).

Jump for height using a single-foot take-off over obstacles of approximately 12 inches in height using ashort approach (taking 3 to 4 steps).

Throwing:

(I) Throw using the overhand throw from a standing position approximately projectile-like object, aiming forheight & distance.

ART AND CRAFT-

Draw the three object with colouring in Art File One Origami in colouring book Four to five pages with colouring in colouring book One Craft for Diwali Revision of Drawing

ACTIVITIES OF THE MONTH

Maths- • Rangometry •	 English- Art integrated learning Rhyme Recitation
 <i>EVS-</i> <i>Let's sing and celebrate</i> <i>Visit to a religious place</i> 	Hindi- • गत्ते या रूई से चिड़िया बनाना • कविता गाना

TEST SCHEDULE FOR THE MONTH

ENG. –To be held on 24 November, 2023


Ch-5 Bees Ch-6 Popcorn (Consider book exercises also)

Evs-To be held on 28 November, 2023

Ch-6 My Body

Ch-7 Our Food

Ch-8 Types of Houses and a Good Home



Paneer Fried Rice for Kids

Ingredients-- Measurement Cup (1 cup = 250 ml)

- 1 cup cooked basmati rice or any short grain rice can also be used)
- ³/₄ cup paneer (cottage cheese),cubed
- ³/₄ cup mix veggies (Carrot, Beans, Capsicum, Corn)
- 1 small onion
- 1 teaspoon crushed garlic
- 1 teaspoon <u>soya sauce</u> (optional)
- salt to taste
- 2 teaspoons any cooking oil
- 1 tablespoon coriander leaves
- 1 tbsp spring onions (optional)

Instructions

In a large pan, heat oil over medium-high heat.



Add garlic and sauté for 1 minute or until aromatic. Then add onion and saute till they get light golden brown.

Then add paneer mix veggies and stir fry until they are tender but crisp.You can also add fried paneer to this recipe. Now add cooked rice, crushed black pepper, and salt and stir well until combined. On high heat, toss for 1-2 minutes and turnoff the flame.

Serve with fresh coriander leaves (cilantro) and chopped spring onions (or scallions). Enjoy

Notes

- 1. If your kids don't like paneer you can use crumbled paneer.
- 2. You can replace paneer with tofu if you are a vegan.

COMMUNICATION

We would like to draw your attention towards a few important points that can help to imbibe a sense of responsibility, discipline, and regularity in your ward.

Please go through the first few pages of the **almanac** as these pages provide a lot of handy information that you would find useful for the whole year. Kindly ensure that the student **information pages** in the almanac are duly filled. The photograph of the child must be in school uniform (summer uniform).

The **almanac** is an important link between the school and home. It must be **brought to school every day**. Go through it daily for any message for you. **Remarks** put down in the almanac should be seen and **countersigned regularly**.

In case of the child's absence from school, kindly ensure to fill in the leave record in the child's almanac. Please get the leave sanctioned well in advance if your ward is required to take leave on any working day. In case of medical reasons, leave should be extended to three or more working days must be supported with a medical certificate.

The child must carry an extra set of dresses in his /her bag every day or you can deposit one set in class.

IMPORTANT INSTRUCTIONS

KINDLY ENSURE ALL YOUR CHILD'S BELONGINGS INCLUDING - SHOES, SOCKS, BAGS WATER BOTTLES, BOOKS, AND STATIONERY ITEMS ARE LABELLED PROPERLY

- Students must wear their Identity Card to school daily.
- If you wish to communicate with the school, the letter should be addressed to the Principal. Mention your child's name, class, and section admission number, address, and phone number, clearly on an A-4 size sheet
 - All students are expected to wear neat, clean, and proper school uniforms as specified.

• Please go through your child's notebooks/books daily and help them to keep them in **GOOD CONDITION** and **COMPLETE MISSED WORK** if any.

• IF THE CHILD IS NOT WELL PLEASE DO NOT SEND HIM/HER TO SCHOOL (NOT WITH ANY MEDICINE ALSO), GIVE THEM PROPER REST, LOVE, AND CARE AT HOME, AND SEND WHEN THEY FEEL COMPLETELY FIT.

MENU OF THE MONTH-BON APPETITE

DAY	MENU	HOW DOES IT HELP IN WELL BEING OF THE CHILD
Day 1 Monday	Veg sandwich & Ghee roasted makhana (lotus seeds) An easy sandwich, that kids would love with cheese and vegetables. Choose fiber-rich bread and roasted makhana for a healthier choice. You can choose any sandwich spread also like Mayonnaise or peanut butter also, of your kid's liking.	{With this kids will get - -Carbs, protein, green vegetables, and fibers Superfood makhanais rich in proteins and fiber. Makhanas are a very good source of calcium. etc}
Day 2 Tuesday	Roti, Paneer butter masala or Any other paneer recipe, Cucumber salad and 1 handful of mixed nuts (Pistachios, Dates, Cashew nuts, Almonds, Walnuts,Raisins) Paneer with rich buttery gravy goes well with the soft rotis, that will be a kid's favorite!	{With this, Kids will get Carbs, protein, fat, Vitamins, iron, and fibers-}
Day 3 Wednesday	Pav Bhaji, plain or jaggery-coated dry fruits Mixed veggies cooked with masalas and topped with butter chopped onion, and lemon juice with pillow-soft buns! You can chop the veggies the day before and use burger buns too.	{With this, kids will get- Carbs, protein, fat, Vitamins, and fibers-}
Day 4 Thursday	Channa pulao or choleRice, Apples, or fruit salad Soak basmati rice and chana overnight and morning you can make this pulao easily! With a little bit prior preparation you can make chole-rice as well. Healthy for your kids too!!	{With this kids will get carbs, protein, vitamins , minerals and fibers }
Day 5 Friday	Any fermented dish,Idli and sambhar, dhokla, uttapam and coconut chatni and 1 slice of banana bread etc	{With this kids will get carbs, protein, vitamins, minerals and fibers}

TIPS FOR PACKING SCHOOL LUNCH

- Plan your lunchbox in advance: For example make the dosa batter, chapati dough, filling for paratha, sandwich, cool it completely, and refrigerate. You can also chop some veggies, fruits and store them in the fridge.
- Get your kids involved in lunchbox planning It is an inspiring way for them to learn and try about new foods.
- Bento Box -Using bento-style STAINLESS steel lunchboxes with compartments is good choice to pack a variety of food items separately.
- Thermos: You can pack hot soups and pasta in a thermos to keep the food warm and retain its consistency on a chilly or rainy day.
- Water/ Juices /butter milk : Filtered water, occasionally send fresh homemade juice and coconut water or buttermilk specially in summers.
- Balanced Meal: Pack a well-balanced meal with fruits, vegetables, whole grains, unprocessed foods, carbs, protein, and dairy. Consider the below nutrient-dense foods.
- 1. Fruits: Always try to pack fresh, colorful, organic seasonal fruits for your child.
- 2. Vegetables: Try to include a variety of fresh, low-sodium frozen vegetables, including colored, dark green leafy greens.
- 3. Whole Grains: Choose whole grains, such as whole-wheat bread, quinoa, rice, whole-wheat pasta, and millets.
- 4. Protein: Choose paneer (cottage cheese), Greek yogurt, Tofu, lentils, beans, peas, unsalted nuts, and seeds.
- 5. Dairy: Try to include dairy products, such as milk, plain yogurt, and cheese.
- Switch things up: Repeated lunches can be boring, so try to change the menu weekly by switching things up, be it in main lunch, snacks, veggies, or fruits. Also put, surprise delights including crackers, chips, homemade cakes, cookies, savory snacks, or sweets some days
- Prevent food from getting soggy: prefer cooking food just before packing lunchbox. However, hot food, when packed in the steel lunch boxes, causes condensation and makes the food soggy. To avoid it, allow the food like paratha, grilled sandwich to cool completely before packing. Utilize leftovers – make sure to use any leftovers that will work as a cold lunch – pizza, pasta, soups, dips, etc.

Note-Always pack lunch in properly washed and dried box, water bottle should be cleaned daily with soap and warm water.

MEAL PLAN-

Eat healthy, feel healthy& keep yourself healthy

Crunch & Sip is a set time in preprimary & primary wings for students to 'refuel' on vegetables, salad, and fruit and 'rehydrate' with water. Students who are not hungry and are well hydrated perform better in the classroom, showing concentration and are less likely to abruption.

Healthy Options For Fruit

Break—	

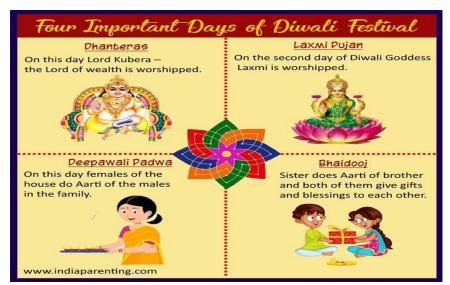
S.	Туре	Ingredients	Quantity	Look at Me
N				
о.				
1.	Healthy	1cup(150gms) sunflower seeds+1cup	1.5	and the second
	Roasted Seed	(150gms) pumpkin seeds+1cup(150gms)	Coming on one	Car and the Z
	Mix	flaxseeds+1/2cup(75gms)white sesame seeds	Serving spoons	
		+ 1/2cup (75gms)		A A A A A A A A A A A A A A A A A A A
		sesame seeds		
2.	Dry Fruit Mix	Cashew nuts + Almonds + pistachios + dates	2 Serving spoons	
		+Raisins + any other dry fruit		and the
2	Fruit mix or	1/4 Cup Apple +1/4 + Banana + 1/4 cup papaya +	1 big Bowl or	
3.	any seasonal	⁷⁴ cup Apple + 1/4 + Bahaha + 74 cup papaya + ⁷⁴ tsp soaked chia seeds Or mix of available	T DIG DOWI OI	and the second
	fruit	fruits	3Serving spoons	CT 212
4.	Sprouts	2 spoon of sprouts of Moong +2 spoons of	3 to 4 serving	and the second second
		Boiled chick peas +few drops of Lemon	spoons	
		+ black salt + sesame seeds		
_	Colod	1/ tomata + 1/2 anian + 1/ avaurahan + 2 tor		
5.	Salad	½ tomato + 1/2 onion+ ¼ cucumber+ 2 tsp	3 to 4 serving	
		chopped Coriander + 3 tsp Chopped Spinach+ 2 TSP Beet Root +1 tsp olive oil+1	spoons	
		tsp flex seeds		
6.	Soaked black	3 tsp Black Lentil or dry roasted	2 Serving spoons	
	gram or dry	chana+2 Tsp Jaggery	full of mix	A Station
	roasted chana			
	+ Gud			
	or Jaggery			

ACTIVITIES OF THE MONTH

Day/Date	Events								
Wednesday, Nov. 19, 2023	Visit-1								
Friday, November 09,2023	Diwali Celebration & Kandil & Toran Making Competition								
Thursday, November 16,2023	Children's Day Celebration								
Monday, November 20,2023 to	Fit India Week								
Saturday, November 25,2023									
Wednesday, November 27, 2023	Guru Nanak Birthday Celebration								
Tuesday, November 28, 2023	Tuesday, November 28, 2023 Annual Day								
Diwali Break: November 10, 2023 to Wednesday November 15, 2023									
(School will reopen on Thursday, November 16,2023)									

WHY WE DO THIS

Diwali is a five-day festival that begins with Dhanteras, which is dedicated to the worship of Goddess Lakshmi, the goddess of wealth. The second day is called Naraka Chaturdashi, which commemorates the victory of Lord Krishna over the demon Narakasura. The third day is the main Diwali celebration, which signifies the return of Lord Rama after defeating Ravana and the lighting of lamps to guide him home.



The fourth day is Govardhan Puja, which honors the lifting of Mount Govardhan by Lord Krishna. The fifth day is Bhai Dooj, a day to celebrate the bond between brothers and sisters. This five-day festival symbolizes the triumph of good over evil and the importance of family.

FUN CORNER--FIND 5 DIFFERENCES



LET US HAVE A SMOKE FREE ,BREATH FREE AND SWADESHI DIWALI





WORD PUZZLE--Find the given word --

Mahatma Gandhi

В	о	G	Q	к	Т	S	D	v	U	L	Е	С	А	Т	U	0
Е	Α	Т	F	W	С	G	Α	Ν	D	н	Т	L	м	Т	κ	Ζ
С	н	В	Х	Н	Ν	Μ	В	R	0	Υ	Х	м	Т	F	Т	Т
Ν	Т	Ζ	G	J	В	W	D	G	F	J	Ν	Α	Х	W	Ν	С
Е	н	Е	С	Ν	Е	L	0	Т	V	Ν	0	Ν	С	Т	D	W
D	Т	Κ	S	W	В	Ρ	L	Α	Ρ	Ν	L	Ν	Υ	Κ	Т	D
Ν	D	м	L	Ζ	Т	Т	D	А	Q	S	0	Н	U	А	А	D
Е	J	Ζ	Υ	U	С	Н	В	Т	W	Ζ	С	Α	С	Μ	Ν	Т
Ρ	R	J	м	Н	W	S	Ζ	J	R	V	А	R	0	А	А	S
Е	Ρ	Е	Υ	Κ	G	R	А	L	Х	Υ	R	D	W	м	С	S
D	R	W	V	G	S	0	U	С	W	L	Е	G	Е	Т	Т	Х
Ν	А	Ν	Ν	Е	Х	W	S	Н	Е	Е	А	U	Т	А	Т	D
Ι	Υ	Υ	Ρ	Т	R	F	Ν	А	R	Ρ	м	J	Κ	Н	V	κ
Μ	Е	Α	т	D	G	F	D	F	V	G	G	L	V	А	Т	0
Μ	R	U	Ζ	J	D	Е	U	۷	Ρ	Е	А	С	Е	м	S	Т
С	Т	Х	Т	С	R	D	R	м	Н	V	В	Υ	Н	U	Т	Ρ
Q	R	В	В	А	V	А	U	Ν	Q	J	Α	Q	F	R	С	Т

Freedom IndianActivist Prayer Mahatma

Independence Leader Worship Peace

Nonviolence Gandhi

Signature of Class Teacher

Signature of Coordinator Signature of Principal